

www.rlux.in

PRODUCT PRESENTATION

Your Trusted OEM / ODM Partner Based In India

COMMERCIAL LIGHTING

INDUSTRIAL LIGHTING

Noma Series T8 LED

Tube Type-B

Clara & Luma Series LED Back-lit Panel



I cut II

Astra Series LED Linear Low Bay Strip Light

.......

Alterf & Alina Series High Bays

TABLE OF CONTENTS:-

Stella & Voilla Series LED Area Lights



Lepus Series LED Wall Packs Canopious Series LED Canopy Light Vigorous Series LED Sports Light



NOMA SERIES T8 LED TUBE LIGHT TYPE-B

Wattage Range: 10W/12W/15W

18W/22W

FEATURES

- 150 lm/W, DLC 5.1 Listed.
- Input voltage range: 120-277 V, 50/60 Hz.
- Overpower, short and open circuit protected.
- Double ended construction. Can be wired single ended.
- Reduces energy consumption by up to 60%.
- LED tube light with superior aesthetic & heat dissipation capability.
- Green Eco Friendly: no flickering, no UV light, no buzzing ballast, no hazardous materials.



150 lm/W

IP20

75% Power


Savings

Protected



Intertek RoHS Compliant

RoHS 5 Year Compliant Warranty





CLARA SERIES BACK-LIT LED PANEL LIGHTS 2x2 | 1x4 | 2x4

CCT & POWER TUNABLE OPTIONS

Wattage Range: 20W/30W/40W/50W

FEATURES

- UGR<19 Flicker Free.
- CCT : 3500K 5000K, Dimming Options Available.
- UV Treated PC Diffuser for Anti Yellowing with time.
- CCT & Power Tunable options available.
- Input Voltage Range: 110-277V, 50/60Hz.

ACCESSORIES

- Surface Mounting Kit
- Sensor
- EM Driver



:/ 140 lm/W

IP20 Protected

☆



Intertek

Wattage Tunable

сст Tunable ۲

Flicker Free

((次))

Sensor







LUMA SERIES LED BACK-LIT PANEL LIGHTS 2x2 | 1x4 | 2x4

CCT & POWER TUNABLE OPTIONS

Wattage Range: 20W/30W/40W/50W

FEATURES

- UGR<19 Flicker Free.
- CCT: 3500K 5000K, Dimming Options Available.
- UV Treated PC Diffuser for Anti Yellowing with time.
- CCT & Power Tunable options available.
- Input Voltage Range: 110-277V, 50/60Hz.

ACCESSORIES

- Surface Mounting Kit
- Sensor
- EM Driver





125 lm/W IP20 Protected



Tunable

Intertek

Wattage

CCT Tungble

-☆-

Sensor

((次))





ASTRA SERIES LED LINEAR LOW BAY STRIP LIGHT

CCT & POWER TUNABLE OPTIONS Wattage Range: 20W/30W/40W/50W

FEATURES

- Switchable Wattage and Switchable CCT technology.
- High Efficacy meeting DLC Premium requirements.
- Quick release design for easy installation.
- Frosted polycarbonate lens for uniform light distribution.
- Sensor options available.
- Can be surface mounted on ceilings or walls, or suspended via chain, pendants or cables.

ACCESSORIES

Surface Mounting Kit

Sensor



:/

140 lm/W IP20 Protected



Wattage Tunable

сст Tunable



5

-☆



5 Year Warranty





۲

((た))



DELPHINUS SERIES LED TROFFERS 2X2 | 2x4

CCT & POWER TUNABLE OPTIONS Wattage Range: 20W/30W/40W/50W

FEATURES

- Flicker Free.
- CCT : 3500K 5000K, Dimming Options Available.
- UV Treated PC Diffuser for Anti Yellowing with time.
- CCT & Power Tunable options available.
- Input Voltage Range: 110-277V, 50/60Hz.

ACCESSORIES

- Surface Mounting Kit
- Sensor
- EM Driver



:/

130 lm/W IP20 Protected



Intertek

Wattage сст Tunable Tunable Sensor

 \bigcirc

Flicker Free

((次))



5 Year Warranty

5

-☆-







ALTERF SERIES LED LINEAR HIGH BAYS

Wattage Range: 75W/100W/150W/200W (2ft) 240W/300W (3ft), 400W (4ft)

FEATURES

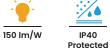
- 1,00,000 hours of lifetime.
- · Sensor options available.
- Sleek design and Low-profile makes it suitable for a wide range of applications.
- Inputs voltage range: 100-277 V / 200-480 V, 50/60Hz.
- Besistant to vibration and water.

ACCESSORIES

- Surface Mounting Kit
- Sensor

Wire Guard

FM Driver







Voltage Range 100-277V,

Wattage



Intertek

Dimming

0-10V

((穴))


Sensor

200-480V



Tunable







ALINA SERIES LED LINEAR HIGH BAYS CCT & POWER TUNABLE OPTIONS

Wattage Range: 100W/150W/200W/240W (2ft) 300W (3ft)

FEATURES

- 1,00,000 hours of lifetime.
- Sensor options available.
- Sleek design and Low-profile makes it suitable for a wide range of applications.
- Inputs voltage range : 100-277 V / 200-480 V, 50/60Hz.
- Resistant to vibration and water.
- Available with CCT & Power Tunable Options.

ACCESSORIES

- Surface Mounting Kit
- Sensor

Wire Guard

• EM Driver

• • ••	
140 lm/W	IP40 Protected
	Ø
Voltage Range 100-277V, 200-480V	Wattage Tunable







5 Year Warranty

.

0-10V


Dimming

÷¢-

ССТ

Tunable

(5)





STELLA SERIES LED AREA LIGHTS/ SHOEBOXES

Wattage Range: 100W/150W/185W200W/ 240W/300W/400W/500W

FEATURES

- Made from prime grade aluminum alloy.
- · Dimming, sensor and various optics options available.
- Low voltage range: 100-277V, 50/60Hz.
- High voltage range: 277-480V, 50/60Hz.
- · Power tunable options available.

ACCESSORIES

- Slip Fitter
- Square & Round
- Trunion Fitter









Protected Voltage Range 100-277V,

Wattage

Tunable









150 Im/W

Optics Option



IP66

Intertek

5 Year Warranty

0-10V

Dimming

((ネ))

5

277-480V

VOILLA SERIES LED AREA LIGHTS

CCT & POWER TUNABLE OPTIONS Wattage Range: 60/80/100W, 80/120/150W 100/150/185W, 150/200/240W, 185/240/300W







FEATURES

- Made from prime grade aluminum alloy.
- · Dimming, sensor and various optics options available.
- Low voltage range: 100-277V, 50/60Hz.
- High voltage range: 277-480V, 50/60Hz.
- · Power tunable options available.

ACCESSORIES

- Slip Fitter
- Square & Round
- Sensor

Trunion Fitter

	_	

Shield



140 Im/W

Voltage Range

Optics

Option



Wattage

IP65

Protected

Intertek

5 Year Warranty

0-10V

Dimming

((ネ))

Sensor

5



ORIUS SERIES LED UFO HIGH BAYS

Wattage Range: 100W/150W/200W

240W

FEATURES

- Mositure and Dust Resistant.
- Dimming and sensor options available.
- Wide beam angle & uniform light distribution.
- Savings of up to 75% over conventional fluorescent fixtures.
- Inputs voltage range : 100-277 V / 200-480 V, 50/60Hz.
- Resistant to vibration and splash.

ACCESSORIES

- Eye Bolt
- Hook
- Chain Mount





Protected



Voltage Range 100-277V, Tunable

200-480V

5 Year

Warranty

(ETV) Wattage Intertek

÷.


0-10V

Dimming



IK08

Protection







CENTAURUS SERIES LED UFO HIGH BAYS



CCT & WATTAGE TUNABLE OPTIONS Wattage Range: 60/80/100W, 80/120/150W 120/150/200W, 150/200/240W

FEATURES

- Mositure and Dust Resistant.
- Dimming and sensor options available.
- Wide beam angle & uniform light distribution.
- Savings of up to 75% over conventional fluorescent fixtures.
- Inputs voltage range : 100-277 V / 200-480 V, 50/60Hz.
- Resistant to vibration and splash.
- Available with CCT & Wattage Tunable Options.

ACCESSORIES

Eve Bolt

- Hook
- Chain Mounting
- Sensor



Protected



Voltage Range 100-277V, 200-480V

Sensor



ССТ Tunable

0-10V

Dimming

5 Year

Warranty



Intertek



IK08 Protection







LEPUS SERIES LED WALL PACKS SEMI CUT-OFF

Wattage Range: 48W/60W/80W/100W/130W

FEATURES

- Mositure and Dust Resistant.
- · Sensor options available.
- Sleek and modern aesthetics combined with a rugged construction.
- Inputs voltage range : 120-277 V, 50/60Hz.
- Resistant to vibration and water.

ACCESSORIES

Photocell Sensor Options

Motion Sensor Options



130 lm/W Protected

0-10V Dimming

Intertek



Tunable



Sensor







LEPUS SERIES LED WALL PACKS FULL CUT-OFF

Wattage Range: 48W/60W/80W/100W

FEATURES

- Mositure and Dust Resistant.
- Sensor options available.
- Sleek and modern aesthetics combined with a rugged construction.
- Inputs voltage range : 120-277 V, 50/60Hz.
- Resistant to vibration and water.

ACCESSORIES

- Photocell Sensor Options
- Motion Sensor Options



· 🛉 -

130 lm/W

IP65 Protected





Wattage Sensor Tunable

Intertek

0-10V

Dimming









CANOPIOUS SERIES LED CANOPY LIGHT

Wattage Range: 35W/60W/75W/100W/120W

FEATURES

- Low-profile, stylish design with durable powder coat finish.
- Suitable for ambient operating temperature.
- Comes with dimming capability (0-10 V).
- Surge-protected and IP65 rated for wet locations.
- System rated for long 50,000 hour life.

ACCESSORIES

Sensor



130 lm/W IP65 Protected

0-10V Dimming

Intertek



75% Power

Savings



Compliant

RoHS









VIGOROUS **SERIES LED SPORTS LIGHT**

Wattage Range: 300W/400W/500W/600W







FEATURES

- Exceptional efficacy (150 lm/W).
- Less electrical interference due to high-quality chip.
- Solid and rugged construction.
- IP66 rated ensuring protection against external factors.
- 240° adjustable angle.
- Excellent heat management system courtesy of multiple vents.

ACCESSORIES

- Shield
- Laser Aiming Device
- Wireless Control System

150 lm/W	IP66 Protecte



Voltage Range 100-277V, 277-480V



0-10V Dimming







OEM/ODM PRODUCTS

Rlux manufactures products for many of the renowned brands globally. Some of the fast moving OEM Products are as below.

OEM PRODUCTS

















Solar Panels





Switch Plates



Connectors & Accessories



LED Driver





ROYALUX EXPORTS PVT LTD

150-B, Noida Special Economic Zone, Noida, Phase-II, Uttar Pradesh - 201305, I<u>ndia</u>

Email: info@rlux.in | Website: www.rlux.in | Telephone: +1 317-853-9650

